



# Japan: gas, nuclear & price formation

Chikako Ishiguro Senior Analyst Osaka Gas Co., Ltd.

mailto: cisiguro@osakagas.co.jp



- LNG Market Review in 2018
- Market Trends and Outlook: South Korea and Taiwan
- Market Trends and Outlook: Japan
- Issues and Challenges of Regional LNG Pricing

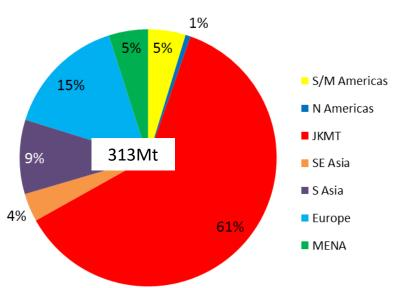


- LNG Market Review in 2018
- Market Trends and Outlook: South Korea and Taiwan
- Market Trends and Outlook: Japan
- Issues and Challenges of Regional LNG Pricing

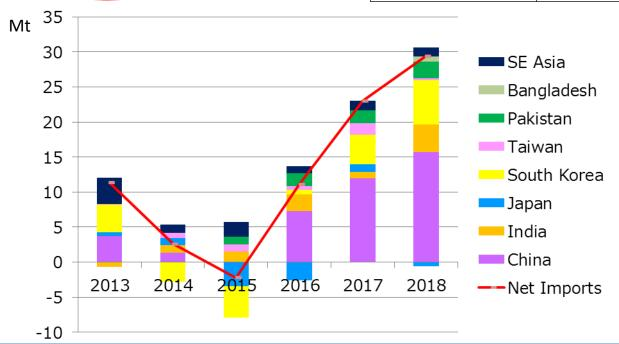
### LNG Imports in the Global Market in 2018



GIIGNL and other source



Country	2017	2018
Japan	0.2%	-1.3%
South Korea	10.6%	16.2%
Taiwan	10.2%	1.2%
China	42.3%	38.4%
East Asia Total	10.6%	11.4%
Asia Total	10.2%	13.0%
Europe	19.5%	6.4%
N America	6.9%	15.7%
M/S America	1.6%	0.7%
Middle East/Africa	-9.1%	-42.4%
World	9.9%	8.3%

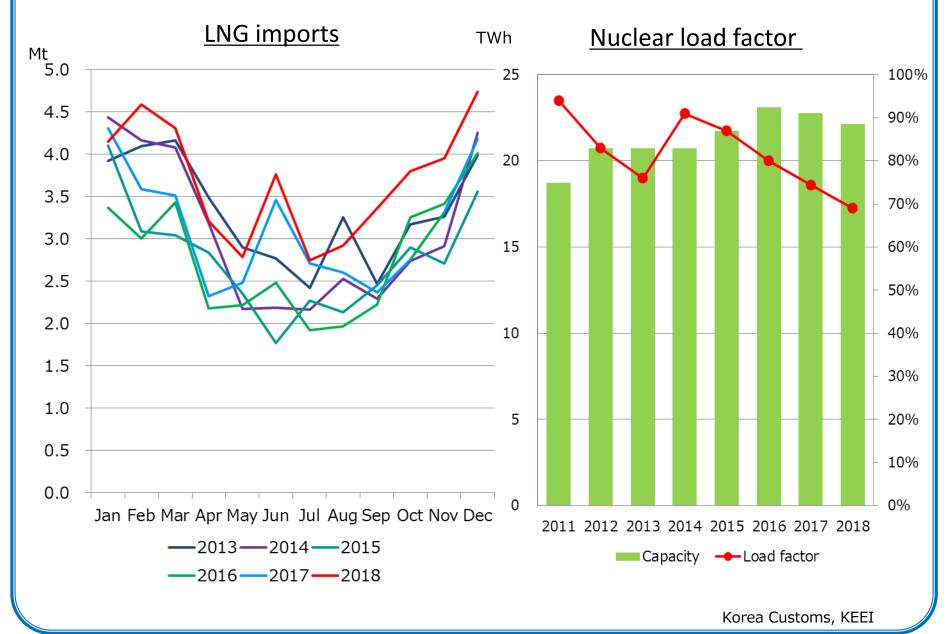




- LNG Market Review in 2018
- Market Trends and Outlook: South Korea and Taiwan
- Market Trends and Outlook: Japan
- Issues and Challenges of Regional LNG Pricing

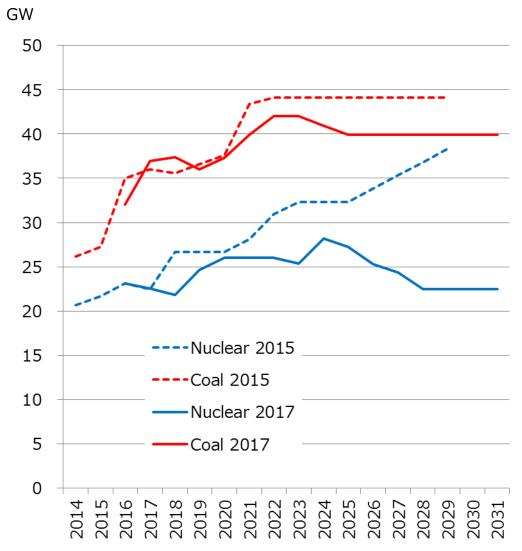
# LNG Imports in South Korea





### South Korea: Outlook for Generation Capacity





- Currently five new nuclear power plants are under construction. However, because of delay, nuclear capacity is expected to be lower than the planned capacity as of 2022.
- ✓ In July 2016, the government announced that it would close 10 coal-fired power plants by 2022 and ten more between 2023 to 2030.
- ✓ The new 9<sup>th</sup> long-term power plan is expected to increase renewables and further decrease coal.

### Taiwan: Status of Nuclear Power Plants



The current government decided its policy on "Nuclear Phase out by 2025" But still uncertain as a result of referendum on "the current nuclear policy"

Units		MW	Туре	Start	Licensed to	Status
Chinshan	# 1	636	BWR	12/1978	12/2018	Decided to be decommissioned
Chinshan	# 2	636	BWR	7/1979	7/2019	Decided to be decommissioned
Kuosheng	# 1	985	BWR	12/1981	12/2021	In operation
	# 2	985	BWR	3/1983	3/2023	In operation
Maanshan	# 1	951	PWR	7/1984	2024	In operation
	# 2	951	PWR	3/1985	2025	In operation
Lungmen	# 1	1350	ABWR	Not Yet		deferred
	# 2	1350	ABWR	Not Yet	-	ueieireu

# Taiwan: Outlook for LNG Terminal Capacity Daigas



Demand is strong; Terminal capacity is the key to LNG supply expansion.

Owner	Terminal	2018	2020	2022	2024	2025	2027
СРС	Yongan	10.5	10.5	10.5	11.0	11.0	11.0
	Taichung	5.5	6.0	6.0	10.0	13.0	13.0
	Taoyuan			0.5	3.0	6.0	6.0
Tai Power	Taichung				0.3	1.8	3.0
	Keelung					0.9	3.0
TOTAL		16.0	16.5	17.0	24.3	32.7	36.0

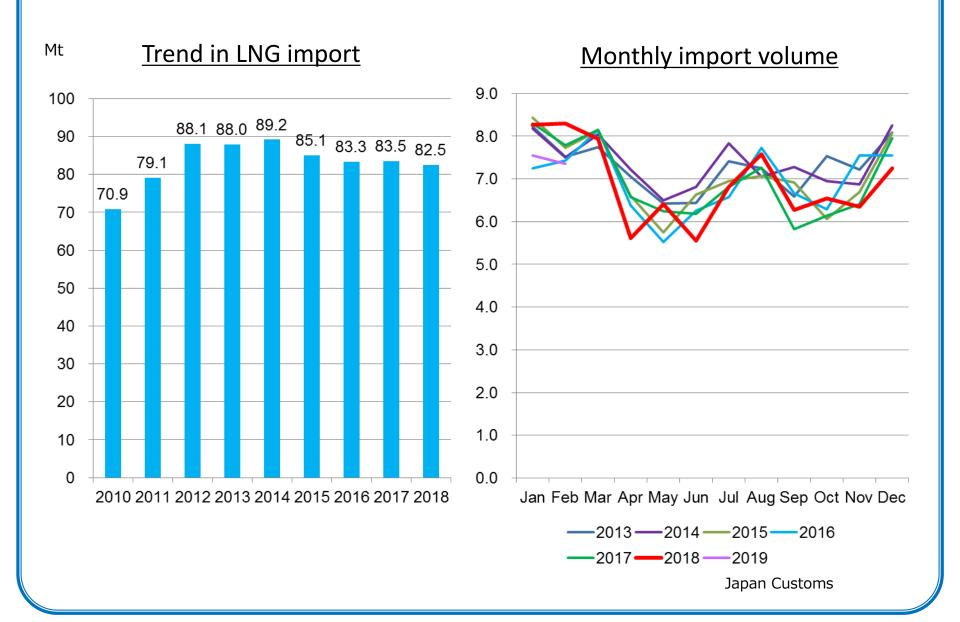




- LNG Market Review in 2018
- Market Trends and Outlook: South Korea and Taiwan
- Market Trends and Outlook: Japan
- Issues and Challenges of Regional LNG Pricing

# LNG Imports in Japan



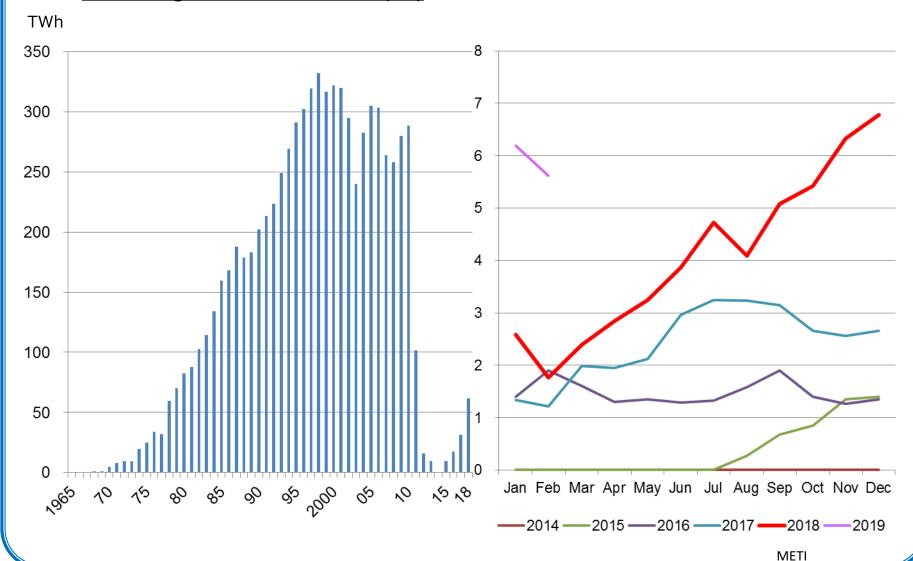


#### Status of Nuclear Power plants (as of Apr. 2019) Hokkaido E:TOMARI Hokuriku E: SHIKA Tokyo E: KASHIWAZAKI•K JAPC:TSURUGA J-power :OMA To be decommissioned \*Tohoku E:HIGASHIDORI Kansai E:MIHAMA Tohoku E:ONAGAWA On hold 12 **Applied for restart** 18 Kansai E:OHI Restarted Tokyo E:FUKUSHIMA 1 Kansai E:TAKAHAMA Tokyo E:FUKUSHIMA2 Chugoku E:SHIMANE JAPC:TOKAI2 Kyushu E:GENKAI Chubu E:HAMAOKA Shikoku E:IKATA Kyushu E:SENDAI Based on NRA

# **Trend in Nuclear Generation Volume**

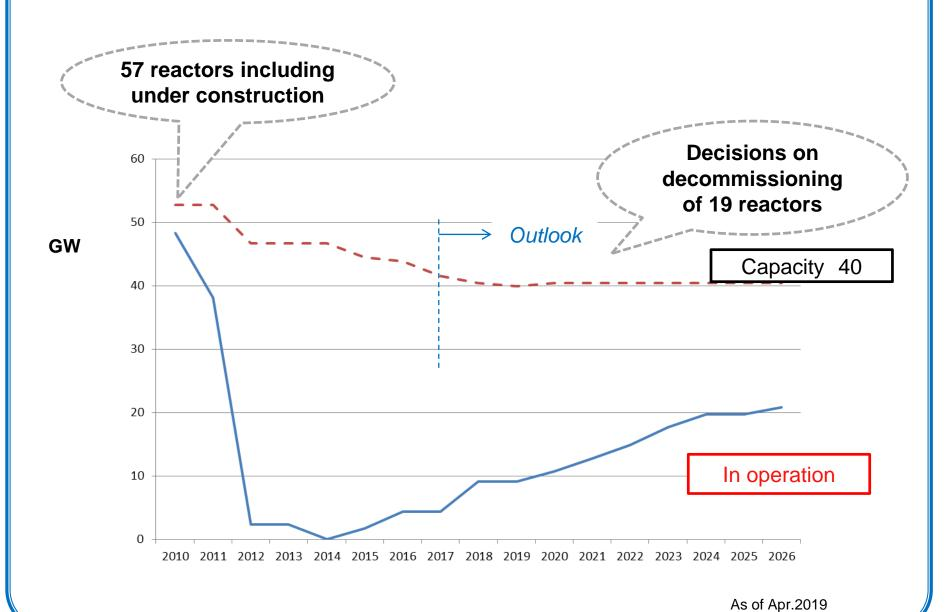






# Outlook for Nuclear Power Generation in Japan

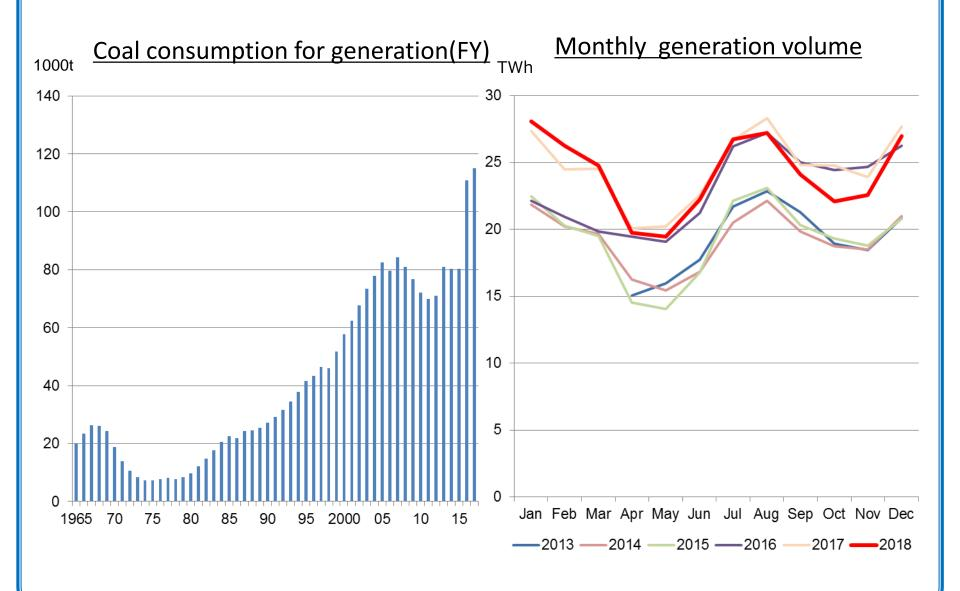




### Trend in Coal-fired Generation Volume



METI



# Status of New Coal Power Plants

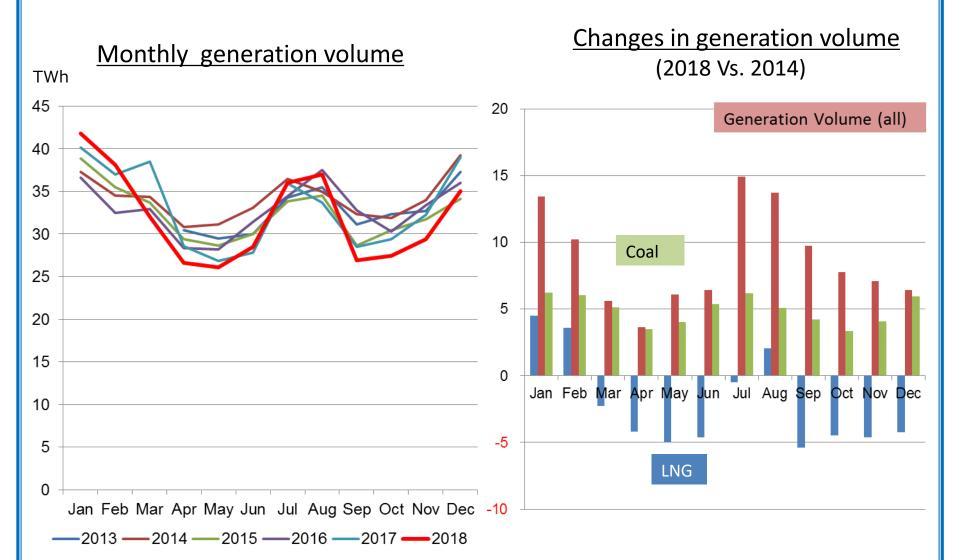


#### Some of new plans facing difficulties on its economics

Power Plant	Capacity/ GW	Start operation	Current status	Туре
Matsuura II	1	2019.Dec	Under construction	USC
Noshiro III	0.6	2020.Jun	Under construction	USC
Kashima II	0.645	2020.Jul	Under construction	USC
Takehara	0.6	2020.Sep	Under construction	USC
Nakoso	0.54	2020.Sep	Under construction	IGCC
Hirono IGCC	0.54	2021.Sep	Under construction	IGCC
KOBE III IV	1.3	2021/2022	Under construction	USC
Misumi II	1	2021.Nov	Under construction	USC
Taketoyo V	1.07	2022.Mar	Under construction	USC
Yokosuka I II	1.3	2023/2024	Under planning	USC
Saizyo I	0.5	2023.Mar	Under planning	USC
Akita-kou I II	1.3	2024.Mar	Under planning	USC
Nishi Okinoyama I II	1.2	2026.Apr/Oct	Under planning	USC
Akou I II	1.2	2020	Cancelled / to FO?	SC
Takasago I II	1.2	2021/2027	Cancelled	USC
Soga	1.07	2024	Cancelled/ to LNG?	USC
Ichihara	1	2024	Cancelled	USC
Sodegaura I II	2	2025/2026	Cancelled	USC

### **Trend in LNG-fired Generation Volume**

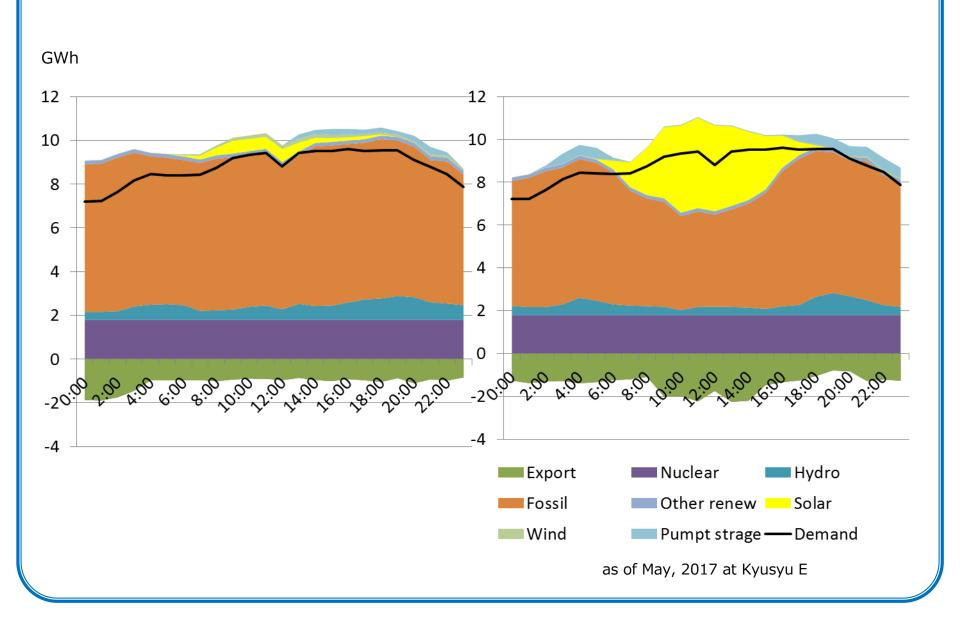




# Impact of PV on LNG Generation Volume



Duck curve creates a new challenge of power plant operation

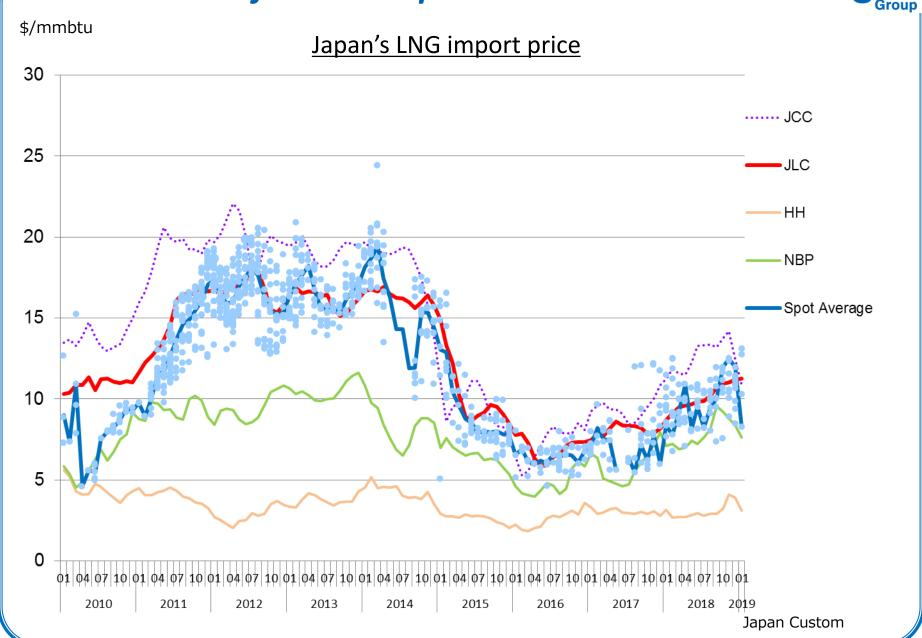




- LNG Market Review in 2018
- Market Trends and Outlook: South Korea and Taiwan
- Market Trends and Outlook: Japan
- Issues and Challenges of Regional LNG Pricing

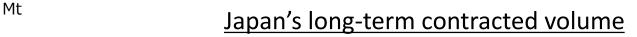
# **Price Trends of LNG to Japan**

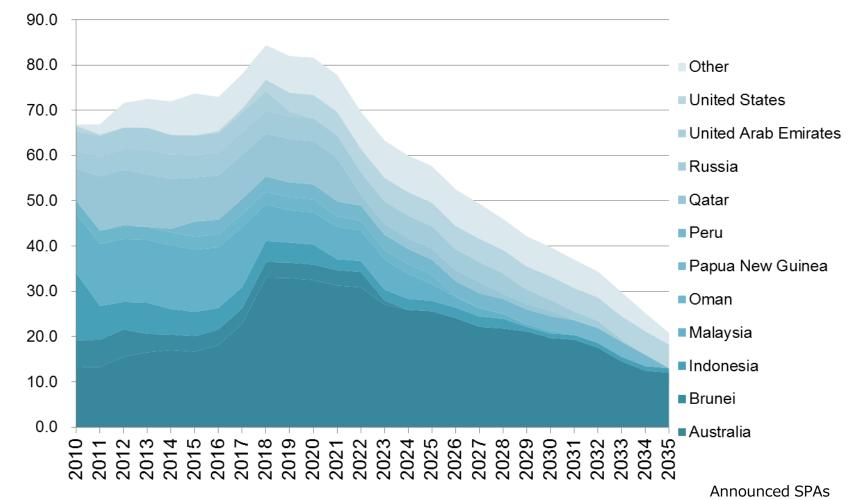






# JLC is determined by Long term contracted price; which occupies large part of LNG imports and this trend will continue by around 2025

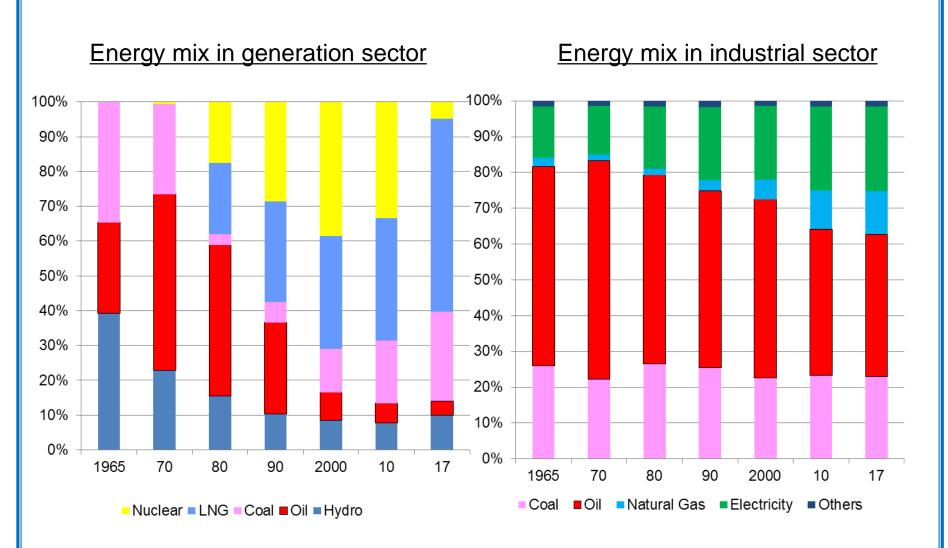




#### What is a Reasonable Price to 'Domestic Market'?



The situation suggests that oil is no longer the competing fuel against gas



#### Is there alternative pricing scheme to oil-linked pricing?



- Netback/linked to power price or JEPEX?
- Discount to JLC price?
- Coal price linked?
- Using reference price like JKM?
- LNG Hub?
- Domestic gas hub?
- ✓ The recent changes and expansion of the LNG market have created opportunities for Asian players to choose several options for LNG pricing method.
- ✓ In coming years, we may see price differences being generated between new contracts and existing contacts, spot prices and contracted prices and between HH price and oil linked prices.
- ✓ The oversupply LNG market situation will allow Asian players to test several new pricing schemes and that may change the market.



Thank you!